

Project _	
ltem #	
Quantity	



Model: ECT-300 (300 slices per hour) ECT-700 (700 slices per hour)

The SPECTRUM CONVEYOR TOASTERS are the ideal choice for serving perfectly toasted breads, bagels, small pizzas and similar dough-based products. This easy-to-operate unit can keep pace with even the busiest kitchens and buffets. The belt-speed dial allows control over doneness, and the top & bottom heating elements can be on simultaneously or independently.

The specially designed return ramp is rounded, extra-wide and ideal for over-sized bagels. Features an easy-load rack, front return chute, as well as optional rear product return.

Standard Features

- ◆ Heavy duty all stainless steel "Cool-Touch" exterior
- ◆ Large 2-1/2" (64 mm) high feeder opening with a 10-3/8" (264mm) (2 slice) wide conveyor accepts over-sized bagels and Texas Toast
- Extra-wide, curved, front-return chute prevents larger foods items from getting caught up
- Variable conveyor-speed dial control for optimal doneness
- ◆ Choose between independent or dual-heating elements for added flexibility
- Energy Saver-Hold mode saves up to 75% energy during slow periods when unit is not in use and allows quick recovery to temperature
- Removable crumb tray
- Adjustable legs with non-skid foot add stability
- One year parts and labor warranty

Accessories and Options

ECT300-P8	120V NEMA 5-20P Cord & Plug (Required for Canada)
ECT-SK	Stacking Kit
BGS-1	Bagel Slicer
SPBR-604	Butter Roller
TWP-31	Sandwich Spreader
TWP-31P	Sandwich Spreader, Purple, Allergen-Free
SCPH-33	Condiment Packet Holder













ECT-SK

For California Customers

WARNING: Cancer and Reproductive Harm - <u>www.P65Warnings.ca.gov</u>

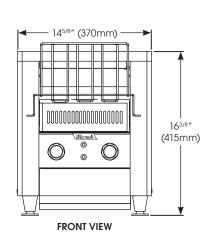
Winco® | Division of The Foodware Goup™

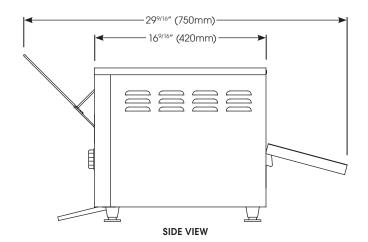
www.wincous.com



Electric Countertop Conveyor Toasters

Models: ECT-300 | ECT-700





MODEL	DESCRIPTION	OVERALL DIMENSIONS			VOLTS	117	WATTS	AMPS	PLUG	SHIP
		LENGTH	DEPTH	HEIGHT	VOLIS	HZ	WAIIS	AIVIPS	PLUG	WEIGHT
	ECT-300 Slices per Hour 300	14-5/8" _ (370mm)	16-9/16" (420mm)	16-3/8" (415mm)	120	50/60	1800W	15	NEMA 5-15P	44.53 lbs (20.2 kgs)
ECT-300									NEMA 5-20P* (Canada)	
ECT-700	Slices per Hour 700				208/240	50/60	1800/2400	8.6/10	NEMA 6-15P	

^{*} NEMA 5-20P Cord/Plug set is required for Canada (sold separately)



CAUTION: Risk of fire and electric shock. Replace only with manufacturer's cord set, part no.: <u>SJTO (14AWG x 3C)</u>


ATTENTION: Risque d'incendie et de cho életrique. Remplacez uniquement avec le cordon série du fabricant, une partie nombre: <u>SJTO (14AWG x 3C)</u>

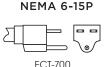
Cord Location

Bottom of unit on left side

Plug Configurations







Product Specs

Electric Countertop Conveyor Toasters

The Electric Countertop Conveyor Toaster models ECT-300 and ECT-700 as manufactured by Winco®, Lodi, NJ 07644

The Electric Countertop Conveyor Toaster model ECT-300 model shall have the capacity to toast up to 300 slices per hour and shall be rated at 1800 Watts, 120V~50/60Hz/1 and supplied with a NEMA 5-15P (NEMA 5-20P Canada) plug and model ECT-700 shall have the capacity to toast up to 700 slices per hour and shall be rated at 1800/2400 Watts, 208/240V-50/60Hz/1 and supplied with a NEMA 6-15P plug. Units shall be constructed of stainless steel with a cool-touch exterior and be equipped with a large 2-1/2" (64mm) high feeder opening with a 10-3/8" (264) (2 slice) wide conveyor, rounded extra-wide curved return chute, variable conveyor-speed dial control for optimal doneness, independent or dual-heating elements control, energy saver-hold mode, removable crumb tray, and adjustable legs with non-skid foot.

ETL listed for safety (Canada & US) and sanitation.

Warranty consists of one year parts and labor.

Winco® | Division of The Foodware Goup™

www.wincous.com